

CATALOG#:

PROJECT:

TYPE:

Series DKS

LED Linear Round Strip (2" Narrow or 3" Wide Body)

Full body micro silhouette makes a bold statement with a minimal design. The matte white diffuser surrounds the LEDs for soft lighting.

CONSTRUCTION

Smooth frosted lens. Designer matching ends are ideal for a variety of applications. Fully assembled housing is formed and welded, 22-gauge steel that is chemically treated to resist corrosion and enhance paint adhesion. Available in white, chrome and other standard finishes (see page 2); consult factory for custom finish options.

MOUNTING

Available for surface mounting horizontally or vertically, or for pendant mounting with engineering cable mounting kit.

TYPICAL OPTIONS & ACCESSORIES

Custom finishes, whips, fuses, and cord sets. Emergency battery backup available. Contact factory for custom options.

DIMENSIONS

Narrow Body 2" width

 $24L - 24"L \times 2"W \times 2.6"H$

46L - 46"L x 2"W x 2.6"H

92L - 92"L x 2"W x 2.6"H

Wide Body 3" width

24L - 24"L x 3"W x 3"H

46L - 46"L x 3"W x 3"H

92L - 92"L x 3"W x 3"H

FEATURES & BENEFITS

- · Surface or pendant mount options
- Suitable for Horizontal or Vertical installations
- White, simulated texture and chrome fixtures; contact factory for custom finishes
- Multiple lumen packages /wattages available through use of programmable
- Clean body No knock-outs on sides or ends
- · Easy installation
- Knock-outs on back accept standard electrical fittings (by others)
- Operating temperature -20°C to 55°C
- >50,000 hrs of L70 LED life
- CRI >80 (90CRI avail.)
- 0-10 Volt dimmable 120-277 (120V ELV/ TRIAC avail.)
- Power Factor 0.90
- · Suitable for dry and damp locations
- · Emergency battery backup available
- 5 year warranty





CATALOG#:		
PROJECT:		
TYPE:		

Series DKS
LED Linear Round Strip
(2" Narrow or 3" Wide Body)

ORDER INFORMATION

Factory at your fingertips. Fill in the blanks to create your part number or create a custom configuration.

2" Narrow Body

SERIES	LE	ENS MATERIAL	LENG	TH		WATTAGE ¹		DRIVER	CCT/	'CRI ²
DKS Linear Round Strip	MW	Matte white lens	24L	24"	Y12W	12 Watts 1200 Lumens	DMV	120-277VAC 0-10V Dimming	30K	3000K 80 CRI
					Y18W	18 Watts 1800 Lumens	G120 ELV/TRIAC	ELV/TRIAC Dimming at	35K	3500K 80 CRI
				36"	Y22W	22 Watts		120V only	40K	4000K 80 CRI
						2200 Lumens	D1MV	120-277VAC 0-10V Dimming	50K	5000K 80 CRI
					Y29W	29 Watts 2900 Lumens		(dim to 1%)	930K	3000K 90 CRI
					Y36W	36 Watts 3600 Lumens			935K	3500K 90 CRI
									940K	4000K 90 CRI
			46L	46"	Y24W	24 Watts 2400 Lumens				90 CKI
					Y28W	28 Watts 2800 Lumens				
					Y36W	36 Watts 3240 Lumens				
			92L	92"	Y32W	32 Watts 3200 Lumens				
					Y48W	48 Watts 4800 Lumens				
					Y57W	57 Watts 5700 Lumens				
					Y72W	72 Watts 7200 Lumens				

Additional Options

	FINISH		OPTIONS
WH BK SI	White Black Silver	EM14 ³ WP CS ⁻ HC301WH HC3015WWH	14W Emergency battery backup 6ft. 3 wire 18 gauge whip ''' 8ft. 3/18 3 prong (5-15P) cord & plug Cable kit with 4' cable & 3 wires power feed/cable incl. and white canopy Cable kit with 4' cable & 5 wires power feed/cable incl. and white canopy

Note:

¹ Programmable LED drivers allow custom configured wattages and corresponding lumens.

² Consult factory for 90CRI 5000K availability.

³ Internal EM only available in 3" or wider and 4' or longer fixture.



CATALOG#:		
PROJECT:		
TYPE:		

Series DKS LED Linear Round Strip (2" Narrow or 3" Wide Body)

ORDER INFORMATION

Factory at your fingertips. Fill in the blanks to create your part number or create a custom configuration.

3" Wide Body

SERIES	LE	NS MATERIAL	SIZ	E	W	ATTAGE ¹		DRIVER	CCT/	CRI ²
DKSWB Linear Round Strip	MW	Matte white lens	24L	24"	Z24W	24 Watts 2160 Lumens	DMV	120-277VAC 0-10V Dimming	30K	3000K 80 CRI
Wide Body SDDKSWB					Z28W	28 Watts 2700 Lumens	G120	ELV/TRIAC Dimming at	35K	3500K 80 CRI
Daylight Harvesting Sensor Low Profile					Z35W	35 Watts 3400 Lumens		120V only	40K	4000K 80 CRI
Strip			36L	36"	Z44W	44 Watts	D1MV	120-277VAC 0-10V Dimming (dim to 1%)	50K	5000K 80 CRI
					Z58W	4180 Lumens 58 Watts		(dilli to 1%)	930K	3000K 90 CRI
					Z30VV	55 Watts 5510 Lumens			935K	3500K
			46L	46"	Z32W	32 Watts			940K	90 CRI 4000K
						2880 Lumens			94UK	90 CRI
					Z40W	40 Watts 4000 Lumens				
					Z48W	48 Watts 4320 Lumens				
					Z57W	57 Watts 5400 Lumens				
					Z72W	72 Watts 7000 Lumens				
			92L	92"	Z80W	80 Watts 8000 Lumens				
					Z114W	114 Watts 10250 Lumens				
					Z144W	144 Watts 12960 Lumens				

Additional Options

	FINISH		OPTIONS
WH BK SI	White Black Silver	EM14 ³ WP CS : HC301WH HC3015WWH	14W Emergency battery backup 6ft. 3 wire 18 gauge whip "" 8ft. 3/18 3 prong (5-15P) cord & plug Cable kit with 4' cable & 3 wires power feed/cable incl. and white canopy Cable kit with 4' cable & 5 wires power feed/cable incl. and white canopy

Note

We reserve the right to change design, materials, LEDs and finish in any way that will not alter installed appearance or reduce function and performance.

¹ Programmable LED drivers allow custom configured wattages and corresponding lumens.

² Consult factory for 90CRI 5000K availability.

³ Internal EM only available in 3" or wider and 4' or longer fixture.



CATALOG#:		
PROJECT:		

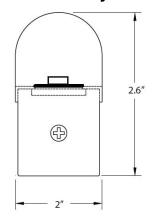
Series DKS

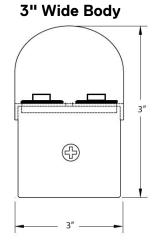
LED Linear Round Strip (2" Narrow or 3" Wide Body)

DRAWINGS & IMAGES

End View

2" Wide Body





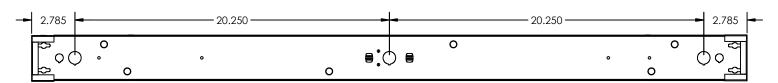




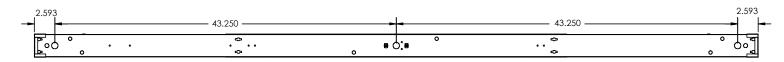
2.785 2.785 2.785 2.785 2.785

TYPE:

46L



92L





CATALOG#:	
PROJECT:	

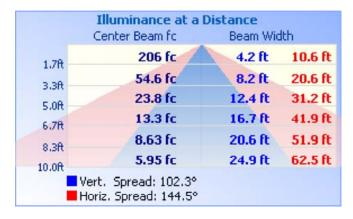
Series DKS

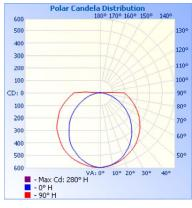
LED Linear Round Strip
(2" Narrow or 3" Wide Body)

PHOTOMETRIC

2FT - DKSMW24LY18WDMV40KWH

TYPE:

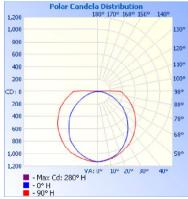




Zonal Lumen Summary					
Zone	Lumens	%Luminaire			
0-30	459.5	22.6%			
0-40	754.6	37.2%			
0-60	1,366.9	67.3%			
60-90	621.4	30.6%			
70-100	402.7	19.8%			
90-120	41.6	2.1%			
0-90	1,988.2	97.9%			
90-180	41.6	2.1%			
0-180	2,029.9	100%			

4FT - DKSMW46LY35WDMV40KWH



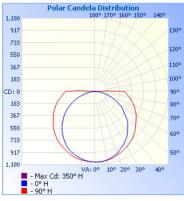


		-
Zone	Lumens	%Luminaire
0-30	885.4	22.4%
0-40	1,457.1	36.8%
0-60	2,652.9	67%
60-90	1,231.9	31.1%
70-100	794.4	20.1%
90-120	75.9	1.9%
0-90	3,884.8	98.1%
90-180	475.9	1.9%
0-180	3,960.7	100%

Zonal Lumen Summary

4FT - DKSWBMW46LY40WDMV40KWH





Zonal Lumen Summary

Zone	Lumens	%Luminaire
0-30	836.0	21.2%
0-40	1,386.1	35.2%
0-60	2,567.5	65.2%
60-90	1,281.1	32.5%
70-100	848.9	21.5%
90-120	91.5	2.3%
0-90	3,848.7	97.7%
90-180	91.5	2.3%
0-180	3 940 2	100%