

## BOLMA6 LED Commercial Grade 6" Bollard

JOB NAME: CAT#: TYPE:

### **APPLICATIONS**

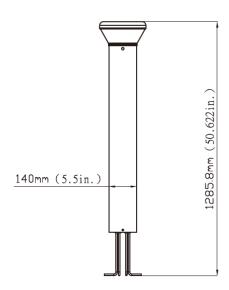
This attractive 6" diameter bollard is perfect for building entryways, walking paths, and pedestrian plazas, as well as any other location requiring a low-mounting-height light source.


### **FEATURES & BENEFITS**

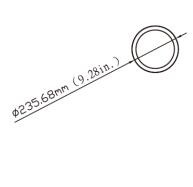
- Min CRI 80
- Robust ground cage pre-buried installation
- 360° surround illumination
- L<sub>70</sub> > 50,000 hrs.
- Optional Emergency battery backup
- Operating temperature: -40°C to +40°C
- 5 year warranty



## **DIMENSIONS**









Dimensions and specifications subject to change without notice.



# **BOLMA6 LED**Commercial Grade 6" Bollard

JOB NAME: CAT#: TYPE:

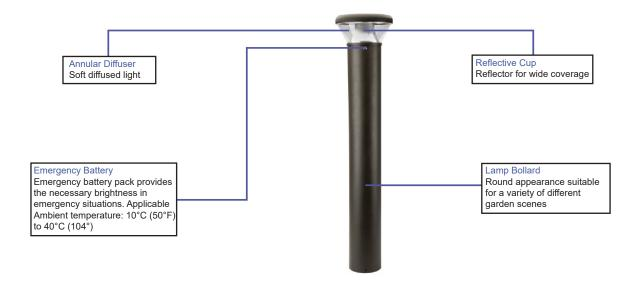
### **ORDERING**

Bollard

EXAMPLE: BOLMA6 LED 26 MV BZ 40

BOL	_MA6	LED
-----	------	-----

1. SERIES	2. GEAR 3. WATTAGE/LUMENS		4. DRIVER		5. FINISH		6. COLOR TEMP			
BOLMA6 Commercial Grade 6"	LED	26	26 Watts 3000 Lumens	MV	120-277VAC	BZ	Bronze	40 50	4000K 5000K	



Dimensions and specifications subject to change without notice.