

CATALOG#:

PROJECT:

TYPE:

Series SAR

Micro Linear with Lens

Architecturally forward design! This Low Profile Micro Designed Strip Fixture is sleek and contemporary and will work well in any environment. Multiple lengths and flexibility to run in continuous rows allows this fixture to be a perfect fit for: Schools, Offices, Conference Rooms, Designer Studios, Retail or Hospitals. This fixture would also work well for any open concept area.

CONSTRUCTION

Die-formed and welded 22 gauge cold rolled steel body with knockouts on ends allowing continuous row mounting. A 1/2" regressed flange at the bottom ensures uniformity and rididity. Design housing with formed LED gear tray allows for uniform light and great distribution, putting light right where you need it.

MOUNTING

Hang individually with hanging cables, pendant mount or even ceiling mount. Contact factory for Wire Harness chart for plug and play harness. Consult factory for uplight options.

DIFFUSER

Both 4' and 8' fixtures include a specially formulated frosted acrylic profile lens that provides high light transmission excellent glare control

DIMENSIONS

4 ft. - 3.0"W × 48.0"L × 3.0"H 8 ft. - 3.0"W × 96.0"L × 3.0"H

FEATURES & BENEFITS

- Contemporary and sleek fixture
- Multiple lengths and lumen packages from individual or continuous runs
- Ideal for general downlight in commercial, retail, manufacturing, warehouse and display applications
- Utilizes latest generation LEDs and driver, ensuring cool-running operation
- Optional internal pluggable wiring harness for reduced labor cost in row mounting applications
- Suitable for dry and damp locations
- 50,000 hrs of L70 LED life
- CRI >80
- 0-10 Volt dimmable 120-277V
- Power factor 0.99
- 5 year warranty





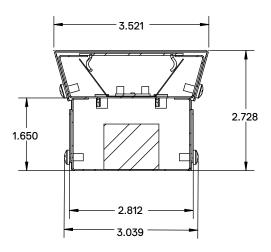
CATALOG#:

Texas Fluorescents Reinvented PROJECT:

TYPE:

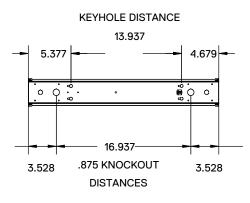
Series SAR

Micro Linear with Lens

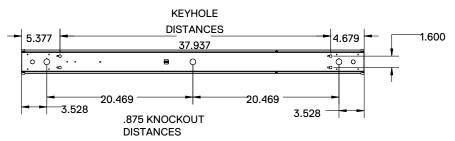


DRAWINGS & IMAGES

2 ft.

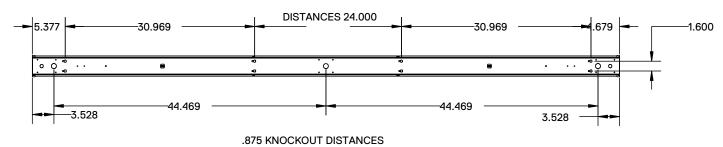


4 ft.









Consult for 2 foot and other lengths.



CATALOG#:

PROJECT:

TYPE:

Series SAR Micro Linear with Lens

ORDER INFORMATION

SERIES		LENS MATERIAL		GTH	WATTAGE & LUMENS		DRIVER		COLOR		FINISH	
SAR	FR	Light Frosted	24L	24"	T15W1575L	15 Watts 1575 Lumens	DMV G120	0-10V dimming ELV/Triac	30K 35K	3000K 3500K	WH BK	White Black
					T19W1950L	19 Watts 1950 Lumens		dimming at 120V only	40K 50K	4000K 5000K	SI	Silver
					T22W2350L	22 Watts 2350 Lumens						
			48L	48"	T30W3150L	30 Watts 3150 Lumens						
					T38W3990L	38 Watts 3990 Lumens						
					T45W4700L	45 Watts 4700 Lumens						
			96L	96"	T60W6300L	60 Watts 6300 Lumens						
					T75W7900L	75 Watts 7900 Lumens						
					T90W9450L	90 Watts 9450 Lumens *						
					Consult factory for lumen options and	r additional wattage, uplight.						

	UPTIONS								
EM	Emergency Battery								
P11	3 wire harness including White. Black and Green								

- P12 4 wire harness-including White, Black, Green and Blue for Emergency Battery Backup
- P13D 5 wire harness- including White, Black, Green, Violet and Gray

Note:

*Programmable LED drivers allow custom configured wattages and corresponding lumens.

We reserve the right to change design, materials, LED's and finish in any way that will not alter installed appearance or reduce function and performance.